

SEIL/Sec./SE/19-20/41

November 07, 2019

The Manager Listing Department **National Stock Exchange of India Ltd** Exchange Plaza, Bandra Kurla Complex Bandra (East), <u>MUMBAI 400 051</u> Fax # 022-2659 8237/8238/8347/8348 Symbol: SCHNEIDER The Secretary
BSE Limited
Phiroze Jeejeebhoy Towers,
Dalal Street
MUMBAI 400 001
Fax#022-2272 3121/2037/2039
Scrip Code No. 534139

Dear Sir,

Sub: <u>Schedule of Investor Conference call on Unaudited Financial Results for the 2nd quarter and half year ended September 30, 2019</u>

In continuation to our letter No. SEIL/Sec./SE/19-20/38 dated November 05, 2019 regarding the above subject, please find enclosed herewith the copy of presentation on the Company's Unaudited Financial Results and performance for the 2^{nd} quarter and half year ended September 30, 2019, to be presented in today's call.

This information is also available on the Company's website i.e. www.schneider-infra.in.

We request you to take note of the same.

Yours Sincerely,

For Schneider Electric Infrastructure Limited

(Bhumika Sood)
Company Secretary and Compliance Officer
Encl: As above

CIN No.: L31900GJ2011PLC064420

Schneider Electric Infrastructure Limited

Q2 FY 2019-20

7th Nov 2019

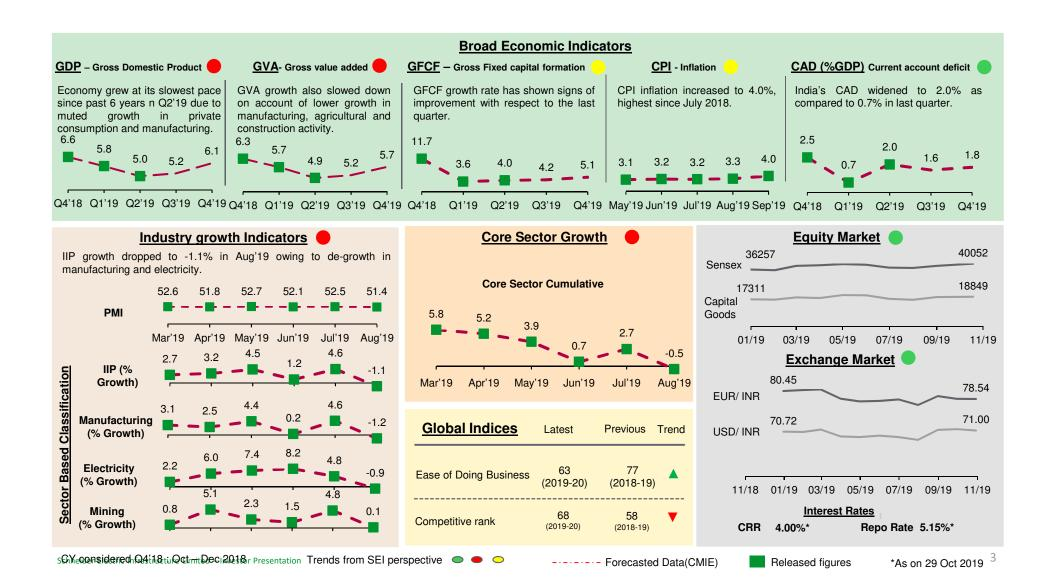
Disclaimer

All forward-looking statements are Schneider Electric Infrastructure Limited (India) management's present expectations of future events and are subject to a number of factors and uncertainties that could cause actual results to differ materially from those described in the forward-looking statements.

.

This presentation includes information pertaining to the our markets and our competitive positions therein. Such information is based on market data and our actual sales in those markets for the relevant periods. We obtained this market information from various third party sources (industry publications, surveys and forecasts) and our own internal estimates. We have not independently verified these third party sources and cannot guarantee their accuracy or completeness and our internal surveys and estimates have not been verified by independent experts or other independent sources.





Segment Pipeline Evolution

Month on month and Quarter on Quarter there is de-growth in most of the segments

At half yearly and annual basis most of the segment's pipeline is growing

		·	·:				
	Pipeline	M-1 Pipeline	M-3 Pipeline	М-6	6 Pipeline		M-12 Pipe
	Weightage	Delta (%)	Delta (%)		Delta (%)	1	Delta (%)
MMM	11%	- 7%	<mark>-8</mark> %		25%		15%
Oil&Gas	11%	1%	10%		-5%		71%
Transportation	7%	-23%	-32 %		-22%		-15%
Electro Intensive	28%	- <mark>8%</mark>	- 10 %		-1%		20%
Electric Utilities	44%	-13%	- <mark>20</mark> %		-11%		-7%
EU + EI	72 %	- 12%	- 16 %		-7%		2%
СІВ	7%	-3%	8%		17%		53%
Cloud&Service providers	2%	-4%	7%		-33%		104%
Food &Beverage	1%	2%	9%	! ! !	13%		176%
Industry Other MKT-Segment	7%	-6%	3%		2%		25%
Water	3%	12%	28%	1	119%		123%
Others	6%	-3%	15%		29%		48%
Not Present in bFO	1%	-18%	-13 %		-27%		46%
Others Segments	28%	-3%	10%		14%		54%
All Market Segments	100%	-9%	- 10 %		-2%		13%

- · However, for short term order slow down, we have sufficient backlog to balance our sales forecast
- Backlog as of Sep 19 \sim 7840 MINR (June19 7340 MINR)

Electric

Key Facts of Q2 FY2019-20

- We observed a general economic slow down and liquidity crunch in market.
- Our order intake has sharply rebounded, after the dip in Q1 related to elections and slow decision process in government led opportunities.
- Our Sales level was disappointing, due to the flood in Baroda but we also had difficulties to manage big Equipment deliveries with Electric Companies.
- Few orders were not executed/ delayed to site ready ness/ accessibility of site due to flood resulted delaying our Sales (projects frozen, cancelled, delayed, ...)
- The sales mix improved in the quarter compared to last year resulted in improvement in GM%
- We observe an overall tension on our customers cash situation, burdening our own finance costs, even though we continue collecting more cash than our Sales

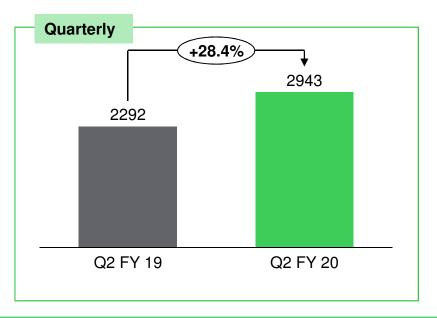
Vadodara Flood Claim- Update

- Vadodara witnessed unprecedented rains in July & Aug and as a result the entire city came to a halt.
- Water reached our switchgear plant and some areas are flooded, the factory had to be closed for 15 days and we took 15 days to restore the operations
- · We filed two Claims:
 - Property Damage (PD) 64 MINR
 - Business Interruption (PDBI) claim 160 MINR
- Proclaim Insurance appointed as Surveyors
- Survey completed for major damaged material at Plant.
- Claim under discussion & review by group BI expert.
- First installment of claim expected in Nov 19.
- Expected Claim Closure:- 1st Qtr-2020

Financial Update

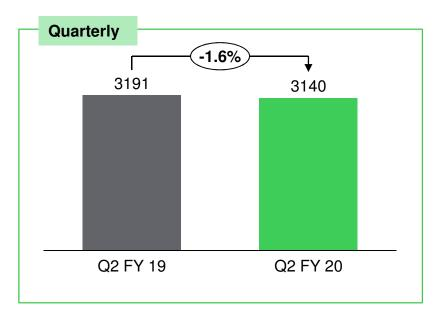


Orders



- Business Order intake, +17.9% vs last year same quarter
- Major order in the quarter:
 - > End Users: Torrent Power, Alstom Transport, Ultratech Cement, DLW-Varanasi, ITD Cementation
 - > EPC contractors: Sterling & Wilson, Samsung C&T, Tata Project, BHEL, Hightension, etc.

Sales



- ➤ Sales is -1.6% vs last year same quarter.
- > Major Sales for the quarter: JSW Steel, L&T (NMDC), BHEL, HCL foundation, Vindhya telel, Mangalore Refinery, Hartek Power, SNS Tech, etc ...

Financial Results- Q2 FY 2019-20 vs Q2 FY 2018-19

MINR

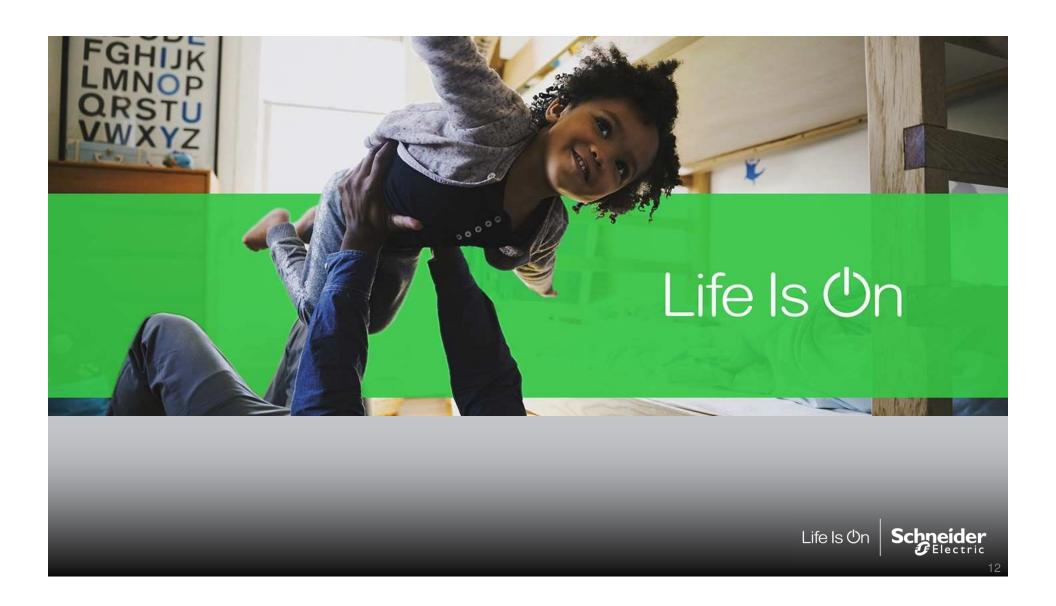
CEII ve culto a nalveia	Q2 (July-Sep 2019)		Q2 (July-Sep 2018)		YoY (%)	
SEIL results analysis	MINR	%	MINR	%	Change	
Sales	3,140		3,191		-1.6%	
Other income	37		29			
Total Sales	3,177		3,221			
Material costs	2,223	70.8%	2,353	73.7%		
Gross Margin	954	30.4%	867	27.2%	3.2%	
Employee costs	545	17.3%	506	15.8%		
Other expenses	462	14.7%	388	12.2%		
EBITDA	-53	-1.7%	-26	-0.8%	-0.9%	
Depreciation	53	1.7%	67	2.1%		
EBITA	-106	-3.4%	-93	-2.9%		
Interest	133	4.2%	110	3.4%		
Profit before Exceptional items	-239	-7.6%	-203	-6.3%	-1.3%	
Exceptional	0		69			
Profit after tax	-239	-7.6%	-272	-8.5%	0.9%	

- > Sales is down by -1.6% majorly due to flood in Vadodara factory (covered in Detail)
- > Material cost is improved with the better sales mix
- > Employee cost: Savings thru restructuring is offset by WESOP
- > Compulsorily deductible from insurance policy 14.7 MINR charged to P&L

Balance Sheet

Balance Sheet as at	Sep 19	Sep 18	FY2019	Sep 19 (Reclassed)
Equity and liabilities				
Shareholders' funds				
Share capital	478	478	478	478
Reserves and surplus	(630)	(177)	(244)	(630)
	-152	/ 301	234	-152
Non-current liabilities				
Long-term provisions	284	106	216	284
Deferred revenue	11	33	28	11
Long-term borrowings	1,232	1,120	1,160	3,782
	1,528	1,259	1,404	4,078
Current liabilities				
Short-term borrowings	4,493	2,986	3,362	1,943
Trade payables	4,327	5,357	4,720	4,327
Others	214	786	178	214
Other current liabilities	659	770	742	659
Short-term provisions	1,092	1,142	1,169	1,092
	10,785	11,039	10,171	8,235
	12,161	12,600	11,809	12,161
Assets				
Non-current assets				
Tangible assets	3,046	3,309	3,031	3,046
- Intangible assets	41	70	54	41
Capital work-in-progress	67	89	57	67
Deferred tax assets (net)	248	207	223	248
Other financial assets	107	19	37	107
Other non-current assets	720	694	686	720
	4,229	4,388	4,087	4,229
Current assets				
Inventories	2,422	2,622	2,421	2,422
Trade receivables	4,328	4,417	4,137	4,328
Cash and Bank Balances	174	37	184	174
Others	129	42	13	129
Other current assets	878	1,093	966	878
	7,932 12,161	8,211 12,600	7,722 11,809	7,932 12,161
	12,101	12,000	11,009	12,101

Details	Reported	Reclass of Ioan	Reclassed
Current Liabilities	10,785	2550	8,235
Current Assets	7,932		7,932
CA- CL	-2,853	-2,550	-303







Investor Conference Call

Elara Securities (India) Private Limited is pleased to invite you to a Conference Call with

Schneider Electric Infrastructure Ltd

represented by

Mr. Arnab Roy - CFO

Mr. Vineet Jain - Head, Investor Relations

Subject: Conference call to discuss Q2FY20

Date: Thursday, 7 November, 2019

Time: 03.00 PM IST

09.30 AM (UK) - 05.30 PM (Singapore, Hong Kong) 04.30 AM (East Coast, US) - 01.30 AM (West Coast, US)

Dial in Numbers:

Universal & Mumbai +91 22 6280 1146 +91 22 7115 8047 Local Access Number +91 70456 71221 Toll Free Numbers US: 18667462133 UK: 08081011573

Singapore: 8001012045 Hong Kong: 800964448

RSVP Harshit Kapadia

harshit.kapadia@elaracapital.com +91 22 6164 8542 **Vineet Jain**

vineet.jain@schneider-electric.com

+91 124 715 2723

India

Elara Securities (India) Pvt. Ltd.
Indiabulls Finance Centre,
Tower 3, 21st Floor,
Senapati Bapat Marg,
Elphinstone Road (West)
Mumbai – 400 013, India
Tel: +91 22 6164 8500

Europe

Elara Capital Plc. 6th Floor, The Grove, 248A Marylebone Road, London, NW1 6JZ United Kingdom Tel: +44 20 7486 9733 USA

Elara Securities Inc. 950 Third Avenue, Suite 1903, New York, NY 10022, USA Tel: +1 212 430 5870 Fax: +1 212 208 2501 Asia / Pacific Elara Capital (Asia) Pte.Ltd.

30 Raffles Place #20-03, Chevron House Singapore 048622 Tel: +65 6536 6267 Dubai

Elara Capital (Middle East) 202 Currency House, DIFC, Dubai, UAE Tel: 00 971 43860981 Fax: 00 971 43860989